

CALIFORNIA SUBSTANCE ABUSE TREATMENT FACILITY AND STATE PRISON AT CORCORAN

WARDEN KEN CLARK, ONE-YEAR AUDIT

OFFICE OF THE INSPECTOR GENERAL

DAVID R. SHAW INSPECTOR GENERAL

STATE OF CALIFORNIA

SEPTEMBER 2009



September 23, 2009

Matthew L. Cate, Secretary California Department of Corrections and Rehabilitation 1515 S Street, Room 502 South Sacramento, California 95814

Dear Mr. Cate:

Enclosed is the Office of the Inspector General's audit report concerning the performance of Warden Ken Clark at the California State Prison and Substance Abuse Treatment Facility at Corcoran (SATF). The purpose of the audit was to satisfy our statutory requirement to audit each warden one year after appointment.

Our review found that Warden Clark's managers and other employees rated his management skills and qualities as very good to outstanding. Furthermore, most institutional employees we surveyed consider Warden Clark to be an effective leader, given all of the institution's challenges.

If you have questions concerning this report, please contact Jerry Twomey, Chief Assistant Inspector General, Bureau of Audits and Investigations, at (916) 830-3600.

Sincerely,

David R. Shaw Inspector General

cc: Ken Clark, Warden, California State Prison and Substance Abuse Treatment Facility Scott Kernan, Chief Deputy Secretary, Adult Operations Suzan Hubbard, Director, Adult Institutions Elizabeth Siggins, Chief Deputy Secretary (A), Adult Programs Kim Holt, External Audits Coordinator

Enclosure

Contents

Results in Brief	.1
One-Year Evaluation of Warden Ken Clark	.2
Background of Warden Clark	2
Institution Overview	.2
Objectives, Scope, and Methodology	.4
Review Results	.6
Category 1: Safety and Security	.6
Category 2: Inmate Programming	10
Category 3: Business Operations	12
Category 4: Employee-Management Relations	14
Overall Summary	17
Appendix – Employee Survey Responses	19
California Department of Corrections and Rehabilitation's Response2	21

Results in Brief

Warden Ken Clark

Executive managers with the Department of Corrections and Rehabilitation (CDCR) and employees of the California Substance Abuse Treatment Facility and State Prison (SATF) all rate Warden Clark's overall job performance favorably. An employee of the department for over 20 years, Clark became SATF's warden by gubernatorial appointment in August 2007.

In order to evaluate Warden Clark's performance, the Office of the Inspector General (OIG) surveyed SATF employees, key stakeholders, and department executives;

SATF FACTS

Location: Corcoran, CA

Opened: August 1997

Acreage: 280

Inmate Population: 7,000 (approx.)

Designed Capacity: 3,424 inmates

Employees: 2,000 (approx.)

Annual Budget: \$243 million

analyzed operational data compiled and maintained by the department; conducted interviews with SATF employees, including the warden; and toured the institution. We compiled our findings regarding the warden's performance and categorized them into four areas: safety and security, inmate programming, business operations, and employeemanagement relations. Overall, the warden's managers and employees rated him between very good and outstanding.

Most comments received were positive about Warden Clark's overall performance and many of the individuals we contacted were confident in his abilities and complimentary of the way he does his job. However, some employees voiced criticism of Warden Clark's administration of the employee disciplinary process, stating that discipline is unevenly applied, while others were concerned about what they perceived as his lack of visibility in the prison's yards.



Warden Ken Clark

One-Year Evaluation of Warden Ken Clark

California Penal Code section 6126(a)(2) requires the OIG to audit each warden of an institution one year after his or her appointment. To satisfy this requirement, we evaluated Warden Clark's performance at the California Substance Abuse Treatment Facility and State Prison at Corcoran (SATF) since his appointment in August 2007.

Background of Warden Clark

SATF's current warden, Ken Clark, began his career with CDCR in 1983 as a correctional officer at the California Correctional Institution in Tehachapi, California. He left the department in 1985 to complete an undergraduate degree and reinstated with the department in July 1989 as a teacher. He eventually became a supervisor of correctional education programs at the California Correctional Institution. In July 2001, he transferred to the North Kern State Prison as a facility captain. He was promoted to an associate warden position at SATF in October 2002. During March 2004, he received a promotion to SATF's chief deputy warden position and in January 2006, Clark was made acting warden. Governor Schwarzenegger appointed him warden of SATF on August 20, 2007.

Institution Overview

SATF opened on August 4, 1997, making it one of CDCR's newest adult institutions. SATF is also one of the largest prisons in the western world with approximately 7,000 male inmates, 2,000 employees, and a fiscal year 2008-09 operating budget of approximately \$243 million (including medical, dental, and mental health services). SATF's population exceeds



Substance Abuse Treatment Facility

that of any of the department's other 32 adult institutions. Although SATF was designed to house 3,424 innmates, as of March 11, 2009, it housed 6,951 inmates or 203 percent of its design capacity. In addition to its mission of providing custody for inmates remanded to the department, SATF includes an 1,878-bed substance abuse treatment program – one of the largest custody-based substance abuse treatment programs in the United States.

Inmate Housing and Health Services

SATF consists of seven facilities (or "yards") designated A through G, with the elongated grounds extending over a mile from east to west. The institution covers 280 acres inside a 2.7 mile perimeter. From east to west, the layout of the seven-facility institution is as follows:

- Facility A. This facility houses approximately 1,000 Level II (low to medium security) "sensitive needs" inmates. Sensitive needs inmates must be separated from the general population for safety reasons because of the nature of their crimes, their status as gang dropouts, or other factors. A stand-alone administrative segregation unit is adjacent to Facility A. The unit has a 175-inmate capacity encompassing security levels II to IV. As of March 11, 2009, the unit held 150 inmates.
- Facility B is a Level II general population yard for approximately 1,000 inmates.
- Facility C houses up to 973 Level IV (maximum security) general population inmates. As of March 11, 2009, 953 inmates populated the facility which included 33 inmates assigned to the Behavior Management Unit.
- Facility **D** is a Level IV sensitive needs yard for approximately 1,080 inmates. As of March 11, 2009, it held 1,079 inmates.
- Facility E houses approximately 1,050 Level III (medium to high security) sensitive needs inmates. Facility E also includes a 100-cell administrative segregation unit which housed 133 inmates as of March 11, 2009.
- Facilities F and G. Each of these facilities houses up to 939 Level II inmates enrolled in the substance abuse treatment program administered by Walden House, Inc., a private contractor. As of March 11, 2009, Facilities F and G housed 824 and 845 inmates, respectively.

As one of the department's newer prisons, SATF meets the access requirements of the Americans with Disabilities Act (ADA) and is designated as a Disability Placement Program facility. Accordingly, the prison houses inmates who meet the department's ADA criteria in order to ensure eligible inmates with designated disabilities will not be denied or excluded from participation in services or programs, or otherwise discriminated against. SATF houses the largest ADA inmate population of the department's 33 institutions. In addition, a 43-bed correctional treatment center is centrally located on the institution grounds to provide medical care.

_

¹ SATF temporarily places inmates who threaten the institution's safety and security in administrative segregation units.

Rehabilitation Programs

SATF offers various work, education, and self-help programs designed to increase



PIA Peanut Butter Mixing Vat

inmates' social awareness and personal responsibility. For example, the prison's vocational opportunities include office services, janitorial services, graphic arts, dry cleaning, masonry, landscape and gardening, welding, electrical, auto body repair, and air conditioning and refrigeration repair. Inmates also work in the Prison Industry Authority's (PIA) food and beverage packaging enterprise. SATF's academic offerings include adult basic education, General Educational Development, English as a second

language, Re-Entry, Computer Assisted Instruction, high school/college programs, and distance learning. Finally self-help programs include religious services, Arts in Corrections, drug treatment/diversion, anger management and parenting classes, Alcoholics Anonymous, and Narcotics Anonymous.

Budget and Staffing

For fiscal year 2008–09, SATF's budget for institution and education operations is \$180,033,501 plus \$62,871,713 for medical, dental, and mental health services. SATF has 2,086 budgeted positions, including 1,300 custody staff positions (or 62 percent of the budgeted positions). Table 1 compares SATF's budgeted and filled positions as of December 31, 2008. Overall, the institution filled 93 percent of its total budgeted positions.

Table 1: Staffing Levels at the California Substance Abuse Treatment Facility and State Prison at Corcoran

Position	Filled Positions	Budgeted Positions	Percent Filled
Custody	1,228	1,300	94.5%
Education	103	106	97.2%
Medical	175	203	86.2%
Support	229	254	90.2%
Trades	193	203	95.1%
Management	16	20	80%
Total	1,944	2, 086	93.2%

Source: California Department of Corrections and Rehabilitation, COMPSTAT for December 31, 2008, California Substance Abuse Treatment Facility and State Prison at Corcoran. Unaudited data.

Objectives, Scope, and Methodology

To fulfill our objective of assessing the warden's performance, we employed a three-part approach. First, we used surveys to solicit opinions and comments from employees, department management team members, and other stakeholders. Next, we analyzed operational data maintained by the department and reviewed relevant reports. Finally, we visited the institution and interviewed various employees and inmates and followed-up on noteworthy concerns identified from the surveys, operational data, or reports.

To understand how the staff members and other stakeholders view the warden's performance, we sent surveys to three distinct groups: department and SATF managers,

SATF employees, and key stakeholders outside the department. We randomly selected 269 of the institution's employees and sent them a survey. The survey provides us with information about employees' perception of the warden's overall performance plus information about specific operational areas at the prison—Safety and Security, Inmate Programming, Business Operations, and Employee-Management Communication.

To simplify our analysis of the survey results, we grouped the respondents into three employment categories: Custody, Health Care, and Other (which includes employees in education, plant operations, administration, and clerical positions). Then, to identify strong trends or patterns, we classified the responses to our questions as either positive or negative. For example, if the respondent 'agreed' or 'strongly agreed' with our question, we classified it as positive; and if the respondent 'disagreed' or 'strongly disagreed' with our question, as negative.

Our inspectors also analyzed operational data maintained by the department (called COMPSTAT – comparable statistics) and analyzed the responses from our surveys. We also reviewed relevant reports related to the institution's operations prepared by the department or external agencies. From these efforts we identified strong trends or patterns – either negative or positive – or other issues to help us identify topics for further review and evaluation during our on-site visit to SATF.

During our visit to SATF we gained insight into the environment where the warden must perform. We interviewed certain key employees and other randomly-selected employees, utilizing information gathered from our analysis of statistical information and from employee surveys to identify key topics. Our interviews involved employees in various operational areas throughout the prison, including:

- Business services
- Educational programs
- Employee/labor relations
- Food services
- Health care
- Housing units
- Human resources
- Information technology
- Inmate case records
- In-service training

- Investigative services
- Litigation
- Medical transportation
- Personnel assignment
- Plant operations
- Prison industry authority
- Substance abuse treatment
- Vocational programs
- Warehouse management

During our site visit, we interviewed 44 individuals throughout the prison and had them describe and rate the warden's performance. These individuals included custody employees, executive management team members, and education and health care professionals.

Review Results

We found that, since Clark's appointment, most responding stakeholders including CDCR management, institutional managers, and employees believe he is doing a very good to outstanding job. In the four categories of safety and security, inmate programming, business operations, and employee-management relations, we received mostly positive responses.

Category 1: Safety and Security

The department's mission is to enhance public safety through safe and secure incarceration of offenders. The importance of safety and security is embodied in the department's requirement that custodial security and the safety of staff, inmates, and the

Table 2: Safety and Security - Employed	e Survey Results	
Respondents	Positive	Negat
Custody	73%	27%

tive Health Care 23% Admin, Plant Operations, and Other 81% Weighted Average

Source: OIG Employee Survey of SATF employees. See Appendix for details.

public must take precedence over all other considerations in the operation of all the department's programs and activities. As shown in Table 2, seventy-six percent of the prison employees had positive opinions about the safety and security of the institution.

During our review of the safety and security category, we heard mostly favorable opinions from the employees we interviewed during our field visit. However, after considering the interviews in conjunction with comments from the warden, results from our employee survey, and departmental data on segregation housing and use of force incidents, we identified five areas for additional discussion: Equipment and Training, the Employee Disciplinary Process, the Warden's Role in Security, Administrative Segregation, and Use of Force.

Equipment and Training

Our analysis of the survey responses (shown in Table 2 above) revealed that SATF's safety and security operations received favorable opinions from employees at the institution. For example, of 104 responses to the statement, "You have been issued or have access to all of the safety equipment you need," 94 responses (90 percent) were positive ("strongly agree" or "agree") while only ten were negative ("strongly disagree" or "disagree"). Furthermore, responses to the statement, "You receive all mandatory training" yielded similarly strong positive results, with 97 positive responses (91 percent) and only 10 negative responses in the total 107 responses received. In total, as reflected in the table, 76 percent of the employees provided favorable opinions regarding SATF's safety and security operations.

Employee Disciplinary Process

While Warden Clark received high marks in the area of safety and security, we found that some employees criticized the employee disciplinary process. Responses to the

statement, "The employee investigation/disciplinary process works as intended (is appropriate and timely)" received mixed results, with custody employees taking a markedly different view from that held by non-custody employees. Overall, of the 62 responses we received, 31 responses were positive (50 percent) while 31 were negative (50 percent). Thirty-one of the 62 responses came from custody employees, of which 13 were positive (42 percent) and 18 were negative (58 percent). Non-custody employees held a generally more positive opinion, with 18 of 31 (58 percent) providing positive responses while the remaining 13 (42 percent) gave negative responses.

In addition to our survey results, when we visited the prison, ten of the 44 employees we interviewed provided comments that expressed concerns that discipline is sometimes applied inconsistently. These employees told us either that they themselves had received an adverse action or knew of someone that received such an action during Warden Clark's tenure. According to these employees, their misconduct (or that of their peers) did not warrant the discipline they received. These employees also believed that similarly-situated employees received disparate punishments for the same or similar offenses.

In a meeting with Warden Clark, we discussed employees' concerns that disciplinary sanctions were sometimes too harsh in comparison with the misconduct, or that discipline was sometimes meted out disparately. He said that while the matrix, a prescribed list of sanctions for administering discipline to employees, may still need some work, "we stick to the matrix tight and hard." Employees expressing concerns about its administration, he said, are often not privy to complete information about mitigating or aggravating factors in particular cases, and draw conclusions based on incomplete knowledge. Warden Clark said that his administration is "painfully fair" in determining each employee's discipline, and that he involves his executive staff in roundtable discussions prior to determining any course of disciplinary action against an employee. Warden Clark also mentioned that in early 2008, he initiated a series of quarterly meetings in each yard to discuss the disciplinary matrix with all supervisors (sergeant-level and above). He has had three such meetings in each yard and hopes to include line staff in future meetings.

Notwithstanding the survey results and interview comments, we are not aware of any systemic issues regarding the application of the disciplinary process at SATF. Further, according to the department's operations manual, "The Hiring Authority or designee is not required to impose an identical penalty in each case because there are a variety of factors which may influence the Hiring Authority to take stronger action in one case than it does in another" Thus, department policy clearly provides the warden with latitude in applying penalties on a case-by-case basis sometimes resulting in different penalties for the same type of misconduct. However, it appears that there may be an issue regarding some employees' perception of the fairness of the disciplinary process. In order to maintain staff morale, Warden Clark should attempt to address this issue.

Warden's Role in Security

During our interviews 12 of 44 employees provided spontaneous comments praising the warden's security practices. For example, several employees mentioned that Warden Clark was more security-conscious than the previous warden and provided specific examples of improvements Warden Clark implemented since his appointment, including reinforcing tool control policies, eliminating the cross coverage² requirement, and ensuring that everyone who enters the institution has the appropriate identification cards and prior authorization. Other employees mentioned that Warden Clark conducts internal security audits regularly to improve security procedures. Finally, 21 of the 44 employees we interviewed provided spontaneous comments regarding Warden Clark's proactive nature. For example, when we asked, "What would you say is the biggest problem that the warden has not addressed yet?," most employees mentioned that they could not think of anything the warden had not yet addressed. One employee told us, "If something comes up that is not covered by a policy, then he implements something to cover it." Other employees mentioned that Warden Clark has a knack for identifying and applying corrective action to areas that, if left unattended, could become a problem in the future. We discussed these observations with Warden Clark, who agreed that he likes to "catch things early" and work on solutions.

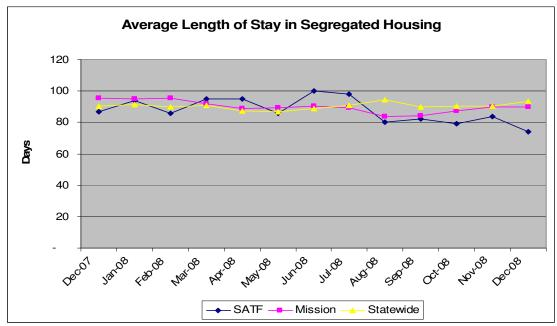
Administrative Segregation

SATF temporarily places inmates who threaten the institution's safety and security in administrative segregation units. Inmates remain in administrative segregation until staff members assess the level of threat the inmates pose to the institution, conduct the required due process hearings, and determine where to relocate the inmates upon completion of their segregated housing term. While placing problem inmates in segregation units plays an important role in prison population management, it does so at increased costs per inmate. By conducting timely due process hearings and investigations, and by avoiding other delays in releasing inmates from segregated housing units, institutions can minimize an inmate's length of stay and effectively save the department money while protecting the inmate's due process rights and maintaining institutional safety. The department's data for Average Length of Stay in Administrative Segregated Housing for the period December 1, 2007 through December 31, 2008 (refer to Chart 1 below) shows that SATF's average length of stay rates for that period were in line with the departmental average but in the most recent five months were below the averages for the department and for those institutions within the department's "mission group" of prisons that house general population inmates classified as levels III and IV. Other institutions in this group are Calipatria State Prison, Centinela State Prison, California Men's Colony, California Medical Facility, Mule Creek State Prison, and Pleasant Valley State Prison.

_

² According to a SATF official, the previous cross-coverage policy required a supervisor from an adjacent yard to cover a supervisory absence in lieu of filling the absence. For example, if a G-Yard lieutenant called in sick, the cross-coverage policy required the F-Yard lieutenant to cover both the G and F-Yards for that day. Under the current policy, replacement supervisors fill such absences.

Chart 1:

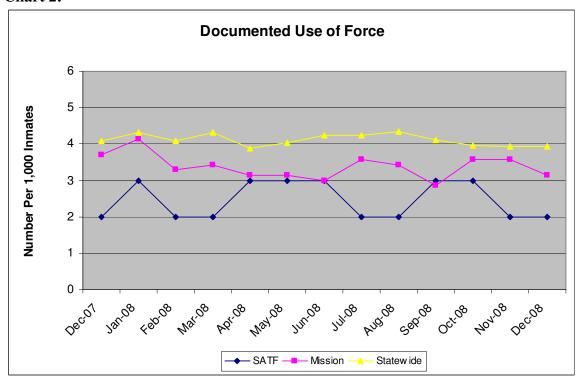


Source: California Department of Corrections and Rehabilitation, COMPSTAT for December 31, 2008, California Substance Abuse Treatment Facility and State Prison at Corcoran. Unaudited data.

Use of Force

The need to employ varying levels of force to control either individual inmates or multiple inmates involved in larger disturbances disrupts normal operations and affects an institution's immediate safety and security. The frequency with which an institution must use force is an indicator of the inmate population's willingness to comply with protocols designed to ensure the institution operates safely and securely over the long term. The department's data for the period December 1, 2007 through December 31, 2008 (refer to Chart 2) revealed that SATF's documented use of force incidents fall well below the departmental average. In addition, SATF's documented use of force incidents fall below that of other institutions with similar missions.

Chart 2:



Source: California Department of Corrections and Rehabilitation, COMPSTAT for December 31, 2008, California Substance Abuse Treatment Facility and State Prison at Corcoran. Unaudited data.

Category 2: Inmate Programming

Research shows that inmate programs, including academic and vocational, can reduce the likelihood that offenders will commit new crimes and thus return to prison. In fact, a 2006 Washington State Institute for Public

Table 3: Inmate Programming - Employee Survey Results

Respondents	Positive	Negative
Custody	69%	31%
Health Care	73%	27%
Admin, Plant Operations, and Other	70%	30%
Weighted Average	70%	30%

Source: OIG Employee Survey. See Appendix for details.

Policy study of adult basic and vocational education programs found that such programs reduce inmate recidivism by an average of 5.1 percent and 12.6 percent, respectively.³ The department provides academic and vocational training and a number of self-help and self improvement services—all intended to improve the likelihood that inmates will lead a productive life after release.

Rehabilitation programming opportunities require inmates to have a more structured day and less idle time while in prison. As a general rule, inmates with a structured day tend to be easier to manage, while inmates with excessive idle time may get into trouble more often. As a result, the institution's safety and security is ultimately affected by the amount of available inmate programming. Our analysis of the employee survey results (shown in Table 3 above) revealed that SATF employees did not report or identify unusual or

Bureau of Audits and Investigations
Office of the Inspector General

³ Washington State Institute for Public Policy, "Evidence-Based Adult Corrections Programs: What Works and What Does Not," January 2006.

noteworthy items in this area. As illustrated, 70% of the employees provided positive feedback regarding the warden in this area. In addition, the employees we interviewed did not raise this area as a spontaneous topic during our interviews. We also reviewed data for this area, as shown in Chart 3, which revealed no unusual or noteworthy trends. After analyzing departmental statistics, employee survey results, and employee interviews we found that the area of programming opportunities and inmate program attendance warranted further comment.

Programming Opportunities

SATF currently offers a variety of programs to its inmates. They include:

- Vocational: office services, janitorial services, graphic arts, dry cleaning, masonry, landscape and gardening, welding, electrical, auto body repair, and air conditioning and refrigeration repair.
- Academic: adult basic education, General Educational Development, English as a second language, Reentry, computer assisted instruction, high school/college programs, and distance learning.
- Other: Substance Abuse Program, religious services, Arts in Corrections, anger management and parenting classes, Alcoholics Anonymous, and Narcotics Anonymous.

Based on our survey results, we found many positive comments related to inmate programming. As noted above, 70 percent of all respondents gave favorable ratings to questions related to inmate programming. More specifically, 89 percent of the noncustody respondents indicated that the institution is meeting its mission under the current warden's leadership. Additionally, 63 percent indicated that the process under which inmates are assigned to vocational, academic, or other placements works as intended. Finally, 67 percent responded that inmate programming is adequate with a sufficient number of education and work placement opportunities. According to the February 2009 departmental data, 5,362 inmates were in work assignments and another 866 inmates were on lists waiting for assignment to an inmate program.

Inmate Program Attendance

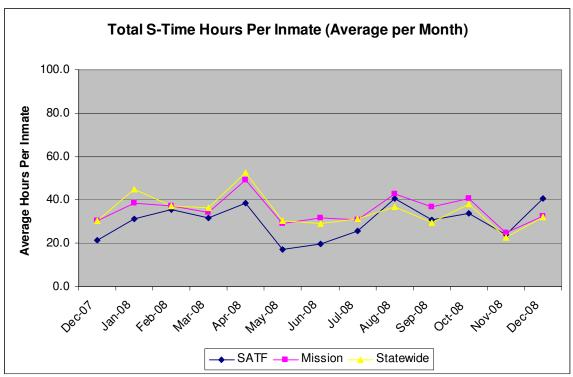
The department establishes the amount of time that assigned inmates must attend academic and vocational training classes per day. As a result, each institution can be evaluated as to how effectively it complies with school-day attendance requirements because administrators must track inmate class absences.

The department tracks absences caused by circumstances beyond the inmate's control, which are referred to as "S-time." Such absences may result from security-related needs such as lockdowns, modified programming, investigations, and inmate medical appointments. Education-related absences, such as those caused by teacher vacancies or training days also contribute to S-time. Institutions with high or increasing patterns of either of these indicate that prison management may be ineffectively utilizing their

rehabilitative programs, or even wasting the resources that inmates need to succeed upon parole.

Using department data, we calculated the average total S-time hours per enrolled inmate at SATF, statewide, and at institutions with similar missions for the period December 1, 2007 through December 31, 2008. As shown in Chart 3, SATF's S-time generally follows the S-time pattern evident in the average of all institutions statewide and comparable mission-based institutions.

Chart 3:



Source: California Department of Corrections and Rehabilitation, COMPSTAT for December 31, 2008, California Substance Abuse Treatment Facility and State Prison at Corcoran. Unaudited data.

Category 3: Business Operations

An institution's business operations include budget planning and control; personnel administration; accounting and procurement services; employee training and development; and,

Table 4: Business Operations – Employee Survey Results

Respondents	Positive	Negative
Custody	67%	33%
Health Care	51%	49%
Admin, Plant Operations, and Other	68%	32%
Weighted Average	65%	35%

Source: OIG Employee Survey. See Appendix for details.

facility maintenance and operations. It is important for the warden to be knowledgeable in these areas to effectively perform his duties.

Our analysis of the employee survey responses indicated that employees had positive views about SATF's business operations (refer to Table 4 above). For example, having

adequate staffing to conduct necessary tasks is an area that most employees at SATF appear to find satisfactory. Approximately 69 percent of employees who responded to the question, "Your assigned work area has enough staff to get all the required work done," responded positively. In fact, as noted in the Budget and Staffing section of this report and displayed in Table 1, approximately 93% of SATF's budgeted positions were filled as of December 31, 2008. Employees working in health care positions were evenly split on the question, giving an equal number of positive and negative responses; however, the budget and staffing of health care operations is not within the warden's authority.

SATF employees also concurred that the institution's physical plant is in good working condition. About 61 percent of the employees' responses to the question, "Plant Operations is able to meet maintenance/repair needs in your assigned work area," were positive. Furthermore, during our interviews, a SATF employee commented that Warden Clark "is a very pro plant operations warden" and "keeps plant operations positions 100 percent filled." Validating these statements, we noted no obvious maintenance problems or areas of disrepair during our tour of the facility.

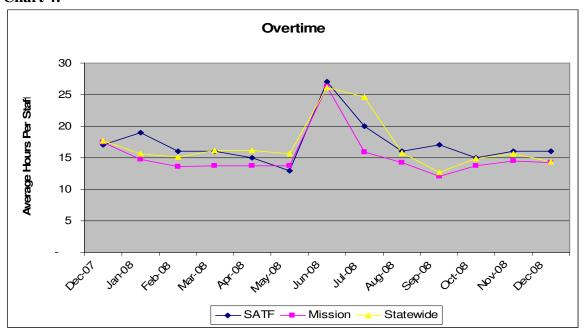
Overtime

The control of overtime is one indicator of a warden's ability to manage his or her institution's overall business operations. It requires the warden to ensure that good budgeting, planning, and personnel administration practices are in place. Using the department data for the period December 1, 2007 to December 31, 2008, we calculated the average overtime charge per employee at SATF, statewide, and at institutions with similar missions. As revealed in the following chart, SATF's average overtime per employee was slightly higher than statewide figures in January and February 2008 but decreased in the following months. However, overtime usage spiked again in June and July 2008, coinciding with increases in both statewide and mission based figures. When we inquired about this increase, a SATF official informed us that there was a double four-week pay period⁴ in June and SATF experienced an increase in medical guarding overtime costs in July. It must be noted, however, that costs of medical escorts are beyond the warden's control and fall under the authority of the medical administration.

-

⁴ The institution calculates payroll using 13 equal pay periods of four weeks each, but issues paychecks only once per calendar month. Thus, in one calendar month each year(in this case, June) paychecks must cover two four-week pay periods.

Chart 4:



Source: California Department of Corrections and Rehabilitation, COMPSTAT for December 31, 2008, California Substance Abuse Treatment Facility and State Prison at Corcoran. Unaudited data.

Category 4: Employee-Management Relations

Successful leaders invite communication, listen well, and prove themselves trustworthy by exhibiting rational, caring, and predictable behavior in their interpersonal Table 5: Employee-Management Relations – Employee Survey Results

Respondents	Positive	Negative
Custody	58%	42%
Health Care	74%	26%
Admin, Plant Operations, and Other	68%	32%
Weighted Average	64%	36%

Source: OIG Employee Survey. See Appendix for details.

relationships.⁵ The warden's ability to communicate plays an important role in employee relations and is vital in implementing the department's vision and mission at the institution level. Not only must the warden interact with employees at all levels and communicate instructions and directions clearly and effectively, but the warden must also communicate effectively with departmental headquarters as well as the surrounding community.

The opinions of employees and other stakeholders provide a measure of the warden's employee-management relations and communication skills. Another measure of employee-management relations can be found in the number of grievances that the institution's employees file. Our analysis of employees' responses to our surveys, interviews with the warden's management team and other employees, and statistics on employee grievances derived from department data formulated the collective basis of our

Bureau of Audits and Investigations
Office of the Inspector General

⁵ Adapted from *Correctional Leadership Competencies for the 21st Century: Manager and Supervisor Levels*, U.S. Department of Justice, National Institute of Corrections (December 2006).

conclusions in the areas of Employee Relations, Employee Grievances, and Warden's Visibility.

Employee Relations

Warden Clark received mostly positive feedback in employee-management relations from employee surveys and interviews. Table 5 shows that 64 percent of the randomly selected employees responding to our survey provided favorable comments regarding Warden Clark's employee-management skills. Furthermore, most of the 44 staff members we interviewed consistently mentioned improved staff morale, citing improved teamwork throughout the institution, especially with the warden's management team. For example, ten of the 44 employees ranked sergeant and above commended the warden's mentoring skills. In discussing his management team, Warden Clark stated his goal was to ensure that all of his supervisors understand their leadership role, the fundamentals of employee management, and the importance of getting employees to understand why particular procedures are performed. The warden believes that much resistance can be avoided when people understand why processes are conducted.

Employees' statements validated the warden's employee-management relations skills during our interviews. Their comments included the following:

"He opened the communication lines between administration and the yards. If he puts out a directive, he follows up to ensure it gets done. He's real approachable with all staff."

"Executive staff is more organized. Very open with his communication, and provides more information on 'why' – explaining what's going on."

"Management team works well together, feel confident going to my peers or boss, and know they would be willing to help. [Warden Clark] strives to support the staff and empowers management quite a bit to make decisions, being open to new ideas."

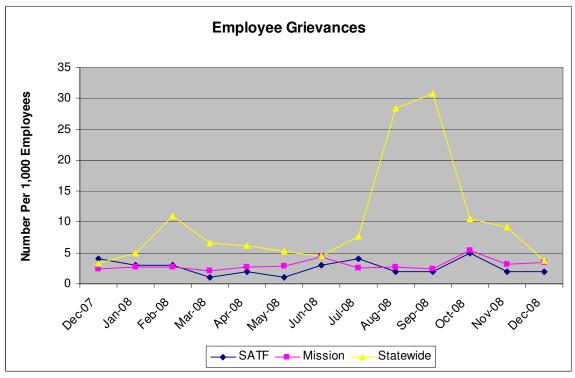
"[Warden Clark] is approachable and has good communication skills, constant preaching of teamwork. The management team is stronger than previously."

Employee Grievances

Department data concerning employee grievances reflect overall employee morale and a sense of fair employer treatment. Those institutions with a low number of filed grievances likely have a correspondingly higher level of employee morale as well as a more diligent, cooperative and productive workforce. Our analysis of data for the period December 1, 2007 to December 31, 2008 (see Chart 5) revealed no unusual or noteworthy trends. On average, SATF employees submitted fewer grievances per 1,000 staff members than the department-wide average for the same period. In addition,

SATF's grievance rate generally paralleled the grievance rate for institutions with similar missions over the same period.

Chart 5:



Source: California Department of Corrections and Rehabilitation, COMPSTAT for December 31, 2008, California Substance Treatment Facility and State Prison at Corcoran. Unaudited data.

As discussed previously in the Safety and Security section, a small number of custody employees criticized the warden's application of the employee disciplinary matrix. These employees also criticized the employee grievance process. Twelve of these employees did not believe that the grievance process worked as intended, while 12 employees believed it did. Another 18 custody employees answered the question neutrally, while 14 did not answer the question at all. Despite these employees' concerns that the disciplinary matrix and grievance process are not working as intended, their concerns did not appear to impact Chart 5. SATF's level of grievances per 1,000 staff did not exceed the department-wide level and was consistent with prisons with similar missions.

Warden's Visibility

Although Warden Clark received mostly positive feedback in employee-management relations, the survey respondents identified one area of concern: the warden's perceived lack of visibility at the institution. Our analysis of the survey responses revealed that 70 out of 89 employees responded negatively to the statement, "The warden regularly visits your workplace." Random survey comments regarding this statement included the following:

"Never seen the man except a picture in a bulletin."

"...the Warden should visit the yards and discuss daily issues that may arise. Talk to Correctional Officers and Supervisors to show that he does care more about what happens on the facility yards."

"I've never had the opportunity to meet with the warden. I believe the warden should visit with the officers more often because we run the housing units not the supervisors."

Employees whom we interviewed agreed with the observation regarding the warden's visibility around the institution. Fifteen of 18 employees who commented to us on this issue mentioned that Warden Clark should tour the yards more often and talk to the line staff. The other three employees told us that Warden Clark does tour the yards and talks to line staff. In discussing this matter with Warden Clark, he agreed that regular communication with line staff is very important. He pointed out that, in addition to touring the yards, he utilizes quarterly supervisory meetings, weekly block training, and monthly joint labor-management meetings as an opportunity to meet with staff and engage in open discussion on current issues facing the institution and CDCR. In addition, he promised to tour the yards more often.

Survey Results from Department Officials and SATF Managers. Department officials

and SATF managers we surveyed rated Warden Clark favorably for his management skills and qualities. In our survey, we asked the officials and managers to consider the warden's performance in six management skills and qualities – and rate the performance as either

Table 6: Rating of Warden's Management Skills and Qualities

Category	Average Rating
Personal Characteristics/Traits	Outstanding
Relationships with Others	Outstanding
Leadership	Outstanding
Communication	Very Good
Decision Making	Very Good
Organization/Planning	Very Good


Source: CDCR and SATF Management Survey Results

unacceptable, improvement needed, satisfactory, very good, or outstanding. As shown in Table 6, the survey results indicate that Warden Clark is performing at a level of "very good" to "outstanding" in various management related categories.

Overall Summary

In addition to our review of the four areas, our assessment of the warden's performance included an overall performance rating derived from survey responses and employee interviews. In response to the question, "Overall, how would you rate this warden?" we received responses from CDCR executive management, SATF management, and institutional employees. Respondents from all three groups collectively agreed that Warden Clark's performance rates between "very good" and "outstanding" as shown in Chart 6.

Chart 6:



Source: CDCR and SATF Management Survey Results and SATF Employee Interviews.

SATF employees and department executive-level managers rate Warden Clark's overall job performance favorably. For example, 69 of the 86 employees we surveyed who responded to the statement, "Considering all institutional challenges, the current warden is an effective leader," responded positively. Regarding SATF operations, 23 of 44 employees we interviewed told us that SATF's operations were better since Warden Clark's appointment. In addition, ten of the remaining 21 employees told us SATF operations had not changed and 11 of the employees responded "not applicable" because they were not assigned to SATF during the prior administration.

While some employees expressed displeasure with the warden's application of the disciplinary matrix or his lack of visibility around the institution, these criticisms run counter to the more pervasive opinion that Warden Clark is performing at a level approaching "outstanding" based on survey results, interview responses, and as supported by operational data.

Appendix

Results from our survey of institution employees

To prepare for our site visit, we randomly selected 269 of the institution's employees, as of January 2009, and sent them a survey. The survey provides us with information about employees' perception of the warden's overall performance plus information about specific operational areas at the prison—Safety and Security, Inmate Programming, Business Operations, and Employee-Management Relations. One-hundred and sixteen SATF employees responded to our survey—a 43 percent response rate. To simplify our analysis of the survey results, we grouped survey respondents by category and identified response trends.

Specifically, we grouped the respondents into three employment categories: Custody; Health Care; and Other, which includes employees in education, plant operations, administration, clerical, and other non-custody/non-health care positions. Then, to identify strong trends or patterns, we classified the responses to our questions as either positive or negative. For example, if the respondent 'agreed' or 'strongly agreed' with our question, we classified it as positive; and if the respondent 'disagreed' or 'strongly disagreed' with our question, as negative. We did not include passive responses. For example, if employees responded that they were 'neutral' or responded 'unknown' to our question, we excluded their response. We reported those results in a table on the following page.

Appendix: Compilation of Institutional Employee Survey Responses - California Substance Abuse Treatment Facility and State Prison at Corcoran

	Respondents' Employment Category									
	Custody Health Care Other			ther	Total Responses					
Operational Area/Question			Pos		Pos		Pos	(01)	M	(01)
Safety and Security	Pos	Neg	Pos	Neg	Pos	Neg	Pos	(%)	Neg	(%)
You are able to complete required (mission critical) assignments in your work	43	5	12	6	32	5	87	84%	16	16%
You have been issued or have access to all of the safety equipment you need.	46	6	17	1	31	3	94	90%	10	10%
You receive all required (mandatory) training.	48	6	17	2	32	2	97	91%	10	9%
The employee investigation/disciplinary process works as intended (is	13	18	6	4	12	9	31	50%	31	50%
appropriate and timely).										
The CDC-115, inmate disciplinary process works as intended (is appropriate and	34	11	12	2	19	8	65	76%	21	24%
timely).										
The CDC-602, inmate appeal process works as intended (is appropriate and	24	14	7	5	14	7	45	63%	26	37%
timely).	10	26			21	_				
The use and duration of inmate lockdown time or modified program time is	18	26	8	4	21	5	47	57%	35	43%
appropriate. The institution is meeting its mission(s) under the current warden's leadership. ¹	25	5					25	83%	5	17%
Totals	251	91	79	24	161	39	491	0370	154	1770
Percent of Respondents by Category	73%	27%	77%	23%	81%	19%	76%		24%	
1 oreem of respondents by emegory	7070	27 //	7770	20 /6	02 //0	27.0	7070		2170	
Inmate Programming										
The inmate assignment process works as intended (appropriate placement).	21	11	5	1	11	10	37	63%	22	<i>37%</i>
Inmate programming is adequate (sufficient number of education and work	22	8	5	6	20	9	47	67%	23	33%
placements).										
The institution is meeting its mission(s) under the current warden's leadership.1			14	2	17	2	31	89%	4	11%
Totals	43	19	24	9	48	21	115		49	
Percent of Respondents by Category	69%	31%	73%	27%	70%	30%	70%		30%	
Business Operations										
Your assigned work area has enough staff to get all of the required work done.	33	13	9	9	27	9	69	69%	31	31%
Plant Operations is able to meet maintenance / repair needs in your assigned	20	14	8	5	19	11	47	61%	30	39%
work area.										
Plant Operations is able to meet maintenance / repair needs in inmate areas.	22	10	2	4	14	8	38	63%	22	37%
Totals	75	37	19	18	60	28	154		83	
Percent of Respondents by Category	67%	33%	51%	49%	68%	32%	65%		35%	
Employee-Management Relations										
The warden is knowledgeable about the day to day operations in your work area.	16	13	11	4	15	7	42	64%	24	36%
The employee grievance process works as intended (is appropriate and timely).	12	12	7	3	12	7	31	58%	22	42%
The warden works effectively with the local bargaining unit representatives.	17	9	6	0	16	4	39	75%	13	25%
The warden regularly speaks or meets with inmates.	13	6	1	1	4	2	18	67%	9	33%
You are kept up to date on issues that affect CDCR as a whole.	24	21	12	5	20	13	56	59%	39	41%
The warden regularly visits your workplace.	12	33	1	15	6	22	19	21%	70	<i>79%</i>
The warden welcomes feedback, including criticism from institution staff.	17	17	5	2	8	10	30	51%	29	49%
The warden is knowledgeable about the day to day operations.	20	11	7	1	19	4	46	74%	16	26%
The warden is accessible to you to discuss issues.	14	16	8	3	14	9	36	56%	28	44%
The warden does not abuse his/her power or authority.	19	10	10	0	17	6	46	74%	16	26%
The warden emphasizes an institutional culture calling for staff to have integrity	29	8	16	0	29	4	74	86%	12	14%
and be highly ethical, professional, honest, motivated, and respectful.	22				27	_	7.	0001		110
The warden emphasizes an institutional culture calling for cultural sensitivity and	32	6	17	1	27	2	76	89%	9	11%
discrimination prevention, including sexual harassment prevention. Totals	225	162	101	35	187	90	513		287	
Percent of Respondents by Category	58%	42%	74%	26%	68%	32%	64%		36%	
1 ereem of Respondents by Category	30 /6	72 /0	7770	20 /0	00 /0	32 /0	07/0		30 /0	
Overall Warden Rating										
	25	13	14	0	30	4	69	80%	17	20%
Considering all institutional challenges, the current warden is an effective leader.	23	15	17		50	7	0,	00 /6	1,	
Considering all institutional challenges, the current warden is an effective leader. Percent of Respondents by Category	66%	34%	100%	0%	88%	12%	80%	30 /	20%	

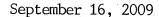
Source: OIG, Institutional Employee Survey Results for SATF

¹ This question applies to more than one Operational Area.

California Department of Corrections and Rehabilitation's Response

OFFICE OF THE SECRETARY

P.O. Box 942883 Sacramento, CA 94283-0001





Mr. David R. Shaw Inspector General Office of the Inspector General P.O. Box 348780 Sacramento, CA 95834-8780

Dear Mr. Shaw:

We are pleased to submit this response to your draft report entitled California Substance Abuse Treatment Facility and State Prison at Corcoran, Warden Ken Clark, One-Year Audit and agree with the favorable assessment of Warden Clark.

The California Department of Corrections and Rehabilitation is fortunate that under Mr. Clark the institution is meeting its mission with inmate programming, use of force, and business operations. Further, we acknowledge your commendation of Mr. Clark as being security-conscious, having foresight for identifying and applying corrective action to areas before they become a problem, and for his positive employee relations.

We would like to thank the Office of the Inspector General for this outstanding report. If you should have any questions or concerns, please call my office at (916) 323-6001.

Sincerely,

TERRI MCDONALD
Chief Deputy Secretary

Adult Operations

cc: Ken Clark, Director (A), Division of Adult Programs